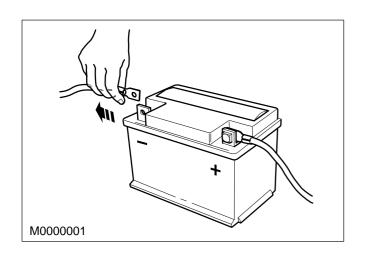
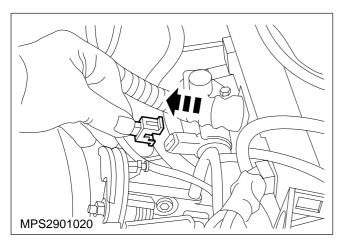
# Valve - Idle Air Control - Remove and Install (23 323 0)



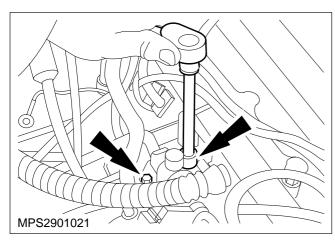
### Remove

1. Disconnect the battery earth lead.

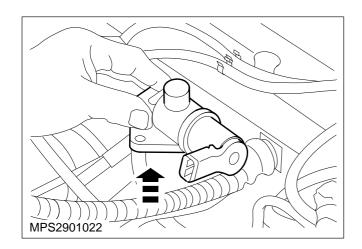


CAUTION: Do not pull on the wiring; pull on the multiplug body.

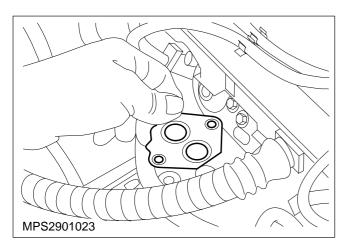
2. Disconnect the IAC valve multiplug.



3. Unscrew the IAC valve retaining bolts.



### 4. Remove the IAC valve.



### Install

## 5. Refit the components in reverse order.

Always use a new gasket; do not attempt to use the old one.