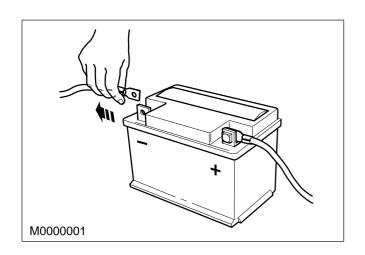
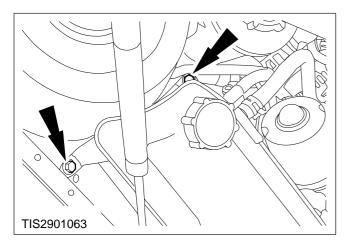
## Regulator – Variable Inlet System Vacuum (Petrol Variants) – Remove and Install (23 401 0)

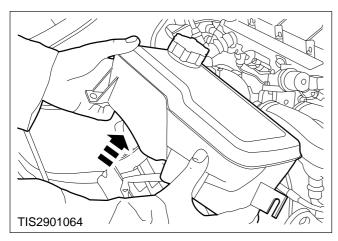


## Remove

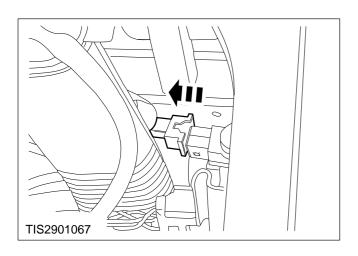
1. Disconnect the battery earth lead.



2. Unscrew the degas tank retaining bolts.

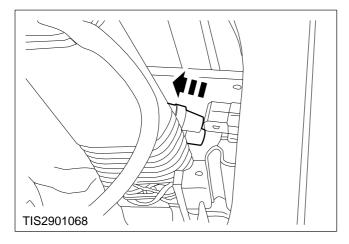


3. Carefully lift the degas tank to one side.

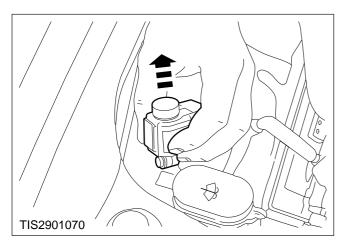


CAUTION: Do not pull on the multiplug; pull on the multiplug body.

4. Disconnect the VIS vacuum regulator multiplug.



5. Disconnect the vacuum hoses.



6. Unclip and remove the VIS vacuum regulator.

## Install

7. Refit the components in reverse order.