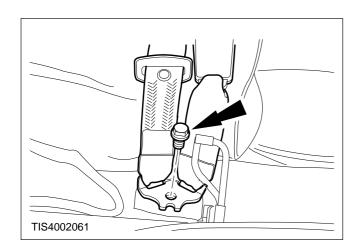
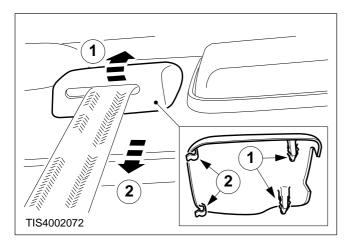
Belt And Stalk – Rear Seat – Centre (Three Point – Notch) – Remove And Install (40 241 0)



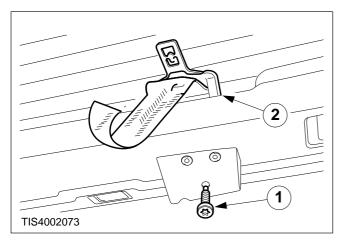
Remove

- 1. Detach the lower seat belt anchor.
- Remove the Torx retaining bolt.

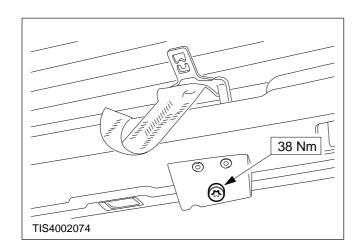


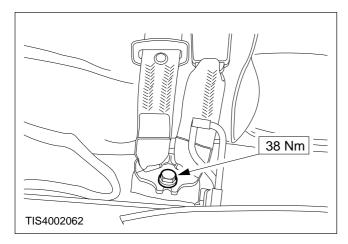
2. Remove the centre seat belt retractor cover.

- 1 Lift the front edge of the cover disengaging the retaining clips.
- 2 Slide the cover forward to disengage the rear retaining tangs.
- 3. Lower the rear seat backrest.



- 4. Remove the centre rear seat belt assembly.
 - 1 Remove the Torx retaining bolt.
- 2 Remove the centre seat belt assembly.





Install

CAUTION: Check the operation of the seat belt.

5. Refit the components in the reverse order.